# African Designs


St Peter and St Paul Year 6 February 2006

Anna Esteban


# African Designs




#### Handout and Map of Africa




# Front page: title, map, a small design and name



# Information and key words about Africa.




# Children have a look at the African designs




#### Practising different designs



#### Students copy some designs



### Designing composition with pencil



# Designing composition with a marker




### Design ready on paper





#### How to blend oil pastels



#### Blending oil pastels on paper



#### Practising on a small piece of fabric







### Blending colours on fabric



# Colouring on fabric




#### Practising oil pastels on fabric




#### Copying the design on fabric



### Design marked on fabric



# Ready to colour



# Starting to colour



# Finishing the Designs



#### Their own African Designs

































# Thank you year 6.